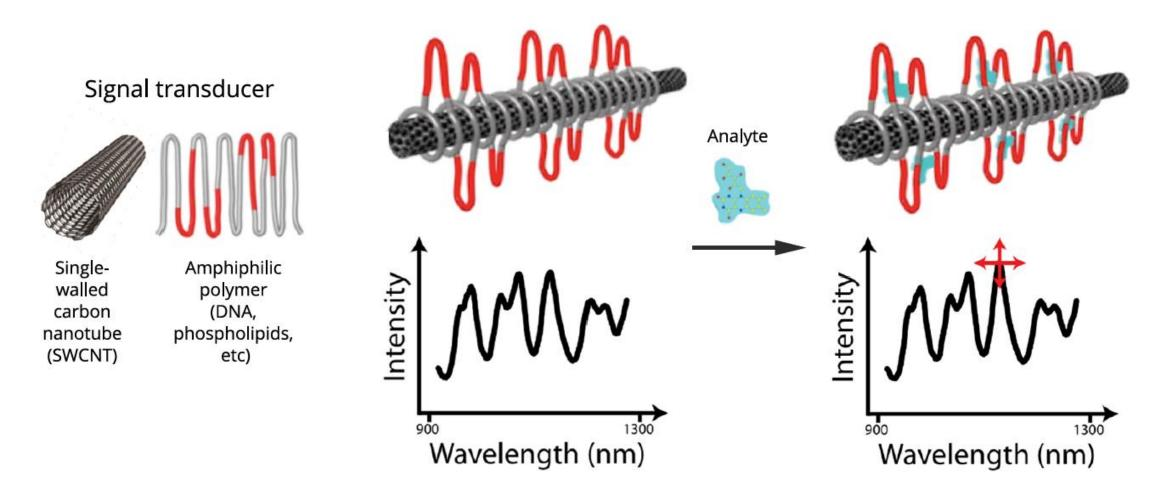
High Throughput Evolution of Near Infrared Serotonin Nanosensors

Sanghwa Jeong¹, Darwin Yang¹, Abraham G. Beyene¹, Jackson Travis Del Bonis-O' Donnell¹, Anneliese M.M. Gest²,
Nicole Navarro¹, Xiaoqi Sun¹, Markita P. Landry^{*,1,3,4,5}

¹Department of Chemical and Biomolecular Engineering, University of California, Berkeley, CA, USA; ²Department of Chemistry, University of California, Berkeley, CA, USA; ⁴California Institute for Quantitative Biosciences, QB3, University of California, Berkeley, CA, USA; ⁵Chan-Zuckerberg Biohub, San Francisco, US

Synthetic molecular recognition

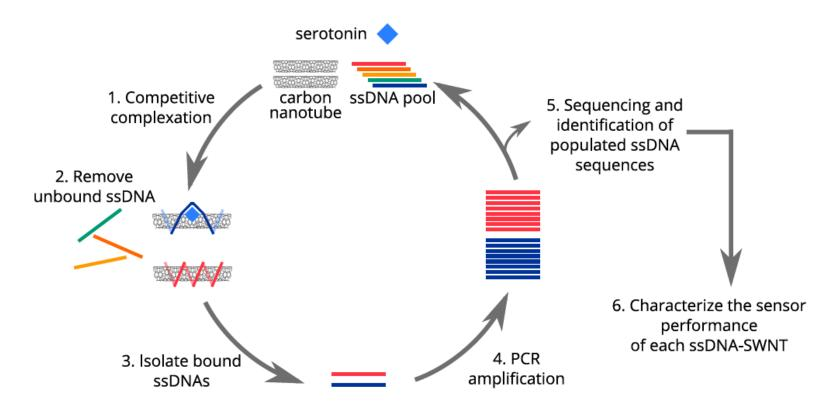


How we can efficiently screen the proper polymer-SWCNT constructs for specific analyte?

Selective evolution of serotonin-specific ssDNA-SWCNT constructs

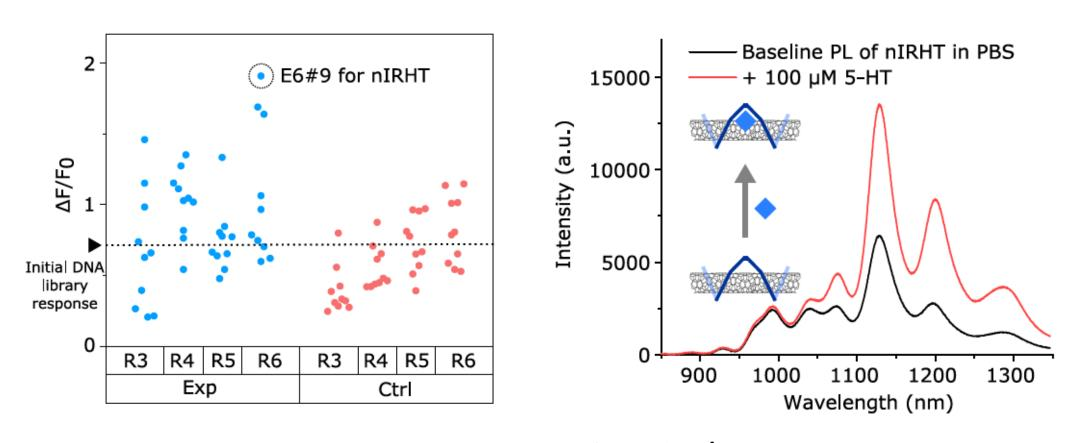
ssDNA library:

5'-AGCGTCGAATACCACTACCCCCCC-N18-CCCCCGACCACGAGCTCCATTAG-3'



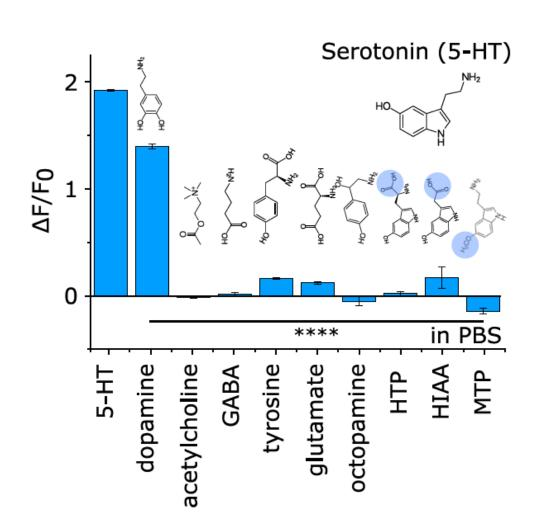
Experimental DNA library = serotonin-binding sequences + non-specific sequences Control DNA library = non-specific sequences

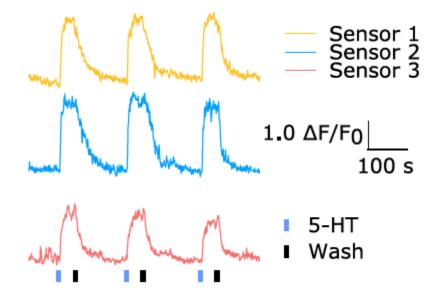
Fluorescence intensity response of sensor candidates upon serotonin (5-HT) addition



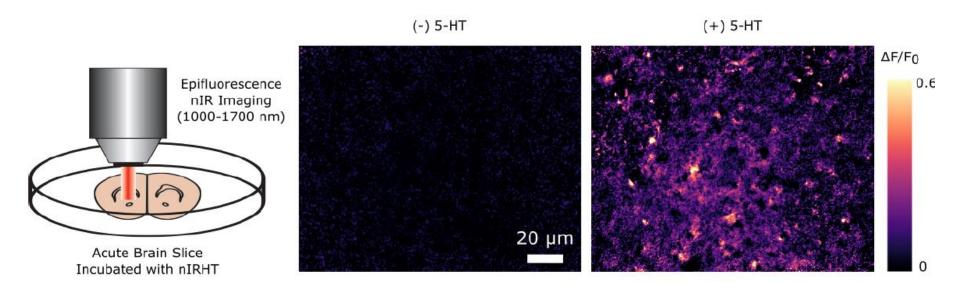
Best nIRHT nanosensor showed $\Delta F/F = 1.95$

Selectivity of nIRHT nanosensors





nIRHT nanosensor showed reversibility and sub-second response (at least)



nIRHT nanosensor stably detects serotonin diffusion in acute brain slice